T&S Communications Co., Ltd.

40G QSFP+ Direct Attach Cable TSQS-PC40G-xxM

General Description

QSFP+ Direct Attach Cables are compliant with the SFF-8436 specifications. Various choices of wire gauge are available from 30 to 26 AWG with various choices of cable length (up to 7m).

Features

- Up to 10.3125Gbps data rate per channel
- Up to 7m transmission
- Hot-pluggable QSFP+ 38 PIN footprint
- Compatible to SFF-8436
- Single 3.3V power supply
- Temperature Range: 0 °C to 70 °C
- RoHS compliant



Applications

- Low EMI radiation switches, servers and routers
- Data center networks
- Storage area networks
- High performance computing
- Telecommunication and wireless infrastructure
- Medical diagnostics and networking
- Test and measurement equipment

Recommended Operation Condition

Parameter	Symbol	Min	Мах	Unit
Operating Case Temperature	Торс	0	70	degC
Storage Temperature	Tst	-40	85	degC
Relative Humidity (non-condensation)	RS	35	60	%
Supply Voltage	VCC3	3.135	3.465	V
Voltage on LVTTL Input	Vilvttl	-0.3	VCC3 +0.2	٧
Power Supply Current	ICC3		15	mA
Total Power Consumption	Pd	-	0.05	W

Information and specifications are subject to change without notice. Please visit www.china-tscom.com for more information



Notes:

Stress or conditions exceed the above range may cause permanent damage to the device.

This is a stress rating only and functional operation of the device at these or any other conditions above those listed in the operational sections of this specification is not applied. Exposure to absolute maximum rating conditions for extended periods may affect device reliability.

Pin Definition

Pin	Symbol	Name/Description	
1	GND	Ground	
2	Tx2n	Transmitter Inverted Data Input	
3	Tx2p	Transmitter Non-Inverted Data Input	
4	GND	Ground	
5	Tx4n	Transmitter Inverted Data Input	
6	Тх4р	Transmitter Non-Inverted Data Input	
7	GND	Ground	
8	ModSelL	Module Select	
9	ResetL	Module Reset	
10	Vcc Rx	+3.3 V Power supply receiver	
11	SCL	2-wire serial interface clock	
12	SDA	2-wire serial interface data	
13	GND	Ground	
14	Rx3p	Receiver Non-Inverted Data Output	
15	Rx3n	Receiver Inverted Data Output	
16	GND	Ground	
17	Rx1p	Receiver Non-Inverted Data Output	
18	Rx1n	Receiver Inverted Data Output	
19	GND	Ground	
20	GND	Ground	
21	Rx2n	Receiver Inverted Data Output	
22	Rx2p	Receiver Non-Inverted Data Output	
23	GND	Ground	
24	Rx4n	Receiver Inverted Data Output	
25	Rx4p	Receiver Non-Inverted Data Output	
26	GND	Ground	
27	ModPrsL	Module Present	



IntL	Interrupt	
Vcc Tx	+3.3 V Power supply transmitter	
Vcc1	+3.3 V Power Supply	
LPMode	Low Power Mode	
GND	Ground	
Tx3p	Transmitter Non-Inverted Data Input	
Tx3n	Transmitter Inverted Data Input	
GND	Ground	
Tx1p	Transmitter Non-Inverted Data Input	
Tx1n	Transmitter Inverted Data Input	
GND	Ground	
	Vcc Tx Vcc1 LPMode GND Tx3p Tx3n GND Tx1p Tx1n	

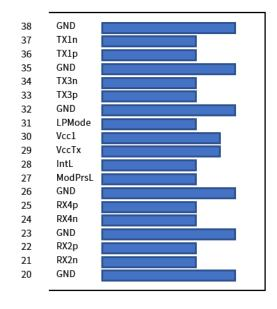
General Product Characteristics

QSFP+ DAC Specifications		
Number of Lanes	Tx & Rx	
Channel Data Rate	10.3125 Gbps	
Operating Temperature	0°C to 70°C	
Storage Temperature	-40°C to 85°C	
Supply Voltage	3.3 V nominal	
Electrical Interface	38 pins edge connector	
Management Interface	Serial, I2C	

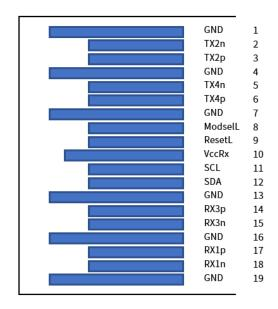
T&S Communications Co., Ltd. 4/5

Module Card Edge

Pin Descriptions







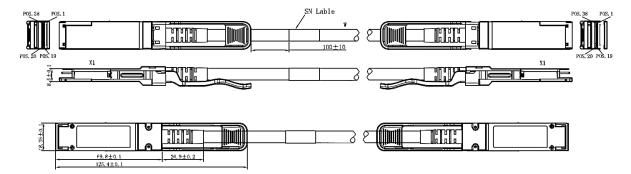
Bottom Side Viewed From Bottom

High Speed Characteristics

Parameter	Symbol	Min	Тур	Мах	Units	Notes
Differential Impedance	Zd	90	100	110	Ω	-
Differential Input Return Loss	SDDXX	<-12+2* SQRT (f) with f in GHz			dB	0.01~4.1GHz
		<-6.3+13*log ₁₀ f/5.5 with f in GHz			dB	4.1~11.1GHz
Common Mode Output Return Loss	SCCXX	< -7+1.6*f with f in GHz			dB	0.01~2.5GHz
		-	-	-3	dB	2.5~11.1GHz
Difference Waveform Distortion	dWDPc	-	-	6.75	dB	-
VMA Loss	L	-	-	4.4	dB	-
VMA Loss to Crosstalk Ratio	VCR	32.5	-	-	dB	-

Mechanical Dimensions

The connector is compatible with the SFF-8436 specification.



Length (m)	Cable AWG
1	30
3	30
5	26
7	26

Regulatory Compliance

Feature	Test Method	Performance	
Electrostatic Discharge (ESD) to the	MIL-STD-883C Method 3015.7	Class 1(>2000 Volts)	
	FCC Class B		
Electromagnetic Interference(EMI)	CENELEC EN55022 Class B	Compliant with Standards	
	CISPR22 ITE Class B		
RF Immunity(RFI)	IEC61000-4-3	Typically Show no Measurable Effect	
RoHS Compliance	RoHS Directive 2011/65/EU and it's	RoHS 6/6 compliant	